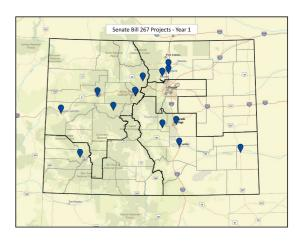


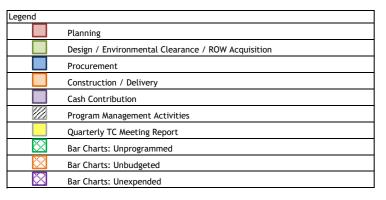
Strategic Transit Projects (SB 267) - Transit Program Roadmap

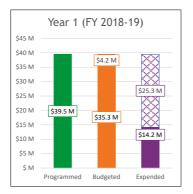
Senate Bill 17-267 (SB-267) provided up to \$188 M for transit projects starting in Fiscal Year 2018-19, with an additional \$10M to date from bond sale proceeds. As of this report, the first three fiscal years (\$148 M) have been released.

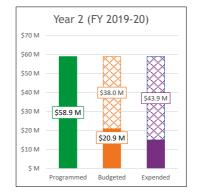
This program roadmap allows the Division of Transit and Rail to see remaining key dependencies between major milestones, communicate the linkage between the strategy and the planned prioritized work, and provide a high-level view of upcoming milestones and decision points. Project locations are displayed on the Year 1, 2 or 3 map to the right.



Senate Bill 267	: Year 1 Allocation (\$39.5M Total, \$8.1M Complete)																	
Programmed	Project Description	Region		20	021		2022				2023				2024			
			Jan-Mar	Apr-Jun	Jul-Sep	Oct-Dec	Jan-Mar	Apr-Jun	Jul-Sep	Oct-Dec	Jan-Mar	Apr-Jun	Jul-Sep	Oct-Dec	Jan-Mar	Apr-Jun	Jul-Sep	Oct-Dec
\$3.00 M	Bijou Street Storage and Maintenance Facility	2																
\$0.12 M	Cripple Creek Administration and Operations Facility (Design)	2																
\$0.11 M	Prowers County Bus Barn Office Extension	2	IN PROGRESS															
\$0.05 M	Southwest Chief Thru-Car Study - CRISI Grant Match	2	COMPLETED															
\$3.44 M	Frisco Transit Center - Phase 2	3																
\$2.98 M	RFTA Glenwood Maintenance Facility - Phase 3/7	3																
\$0.20 M	Winter Park Transit Maintenance Facility - Phase 1	3	COMPLETED															
\$2.60 M	Winter Park Transit Maintenance Facility - Phase 2	3																
\$1.50 M	Arterial Transit and Bike/Pedestrian Improvements on I-70 Bus./US 6 Corridor	3	IN PROGRESS															
\$1.00 M	RFTA Aspen Maintenance Facility Improvement - Phase 9	3								COMP	ETED							
\$0.43 M	Summit County Transit Operations Center Design and Engineering	3	IN PROGRESS															
\$6.72 M	Firestone-Longmont - Phase 1	4	FUNDS TO BE PUT TOWARDS VALUE ENGINEERED PROJECT AT FIRESTONE-LONGMONT															
\$2.50 M	Firestone-Longmont - Phase 2	4	FUNDS TO BE PUT TOWARDS VALUE ENGINEERED PROJECT AT FIRESTONE-LONGMONT															
\$6.00 M	Centerra-Loveland Mobility Hub	4																
\$5.00 M	Berthoud Mobility Hub	4																
\$2.00 M	SH 119 BRT	4																
\$0.00 M	Poncha Springs Crossroads Welcome Center Improvements	5	WITHDRAWN															
\$1.86 M	SMART Purchase of Existing Real Property for Admin & Maintenance Facility	5	COMPLETED															







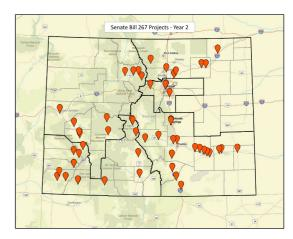




Strategic Transit Projects (SB 267) - Transit Program Roadmap

Senate Bill 17-267 (SB-267) provided up to \$188 M for transit projects starting in Fiscal Year 2018-19, with an additional \$10M to date from bond sale proceeds. As of this report, the first three fiscal years (\$148 M) have been released.

This program roadmap allows the Division of Transit and Rail to see remaining key dependencies between major milestones, communicate the linkage between the strategy and the planned prioritized work, and provide a high-level view of upcoming milestones and decision points. Project locations are displayed on the Year 1, 2 or 3 map to the right.



Senate Bill 267	7: Year 2 Allocation (\$58.9M Total, \$20.2M Complete)																		
Programmed	Project Description	Region -	2021				2022				2023				2024				
			Jan-Mar	Apr-Jur	n Jul-	Sep	Oct-Dec	Jan-Mar	Apr-Jun	Jul-Sep	Oct-Dec	Jan-Mar	Apr-Jun	Jul-Sep	Oct-Dec	Jan-Mar	Apr-Jun	Jul-Sep	Oct-Dec
\$26.00 M	Revitalizing Main Streets Program	1	IN PROGRESS																
\$15.00 M	Burnham Yard - CRISI Grant Match	1	COMPLETED																
\$2.00 M	Lone Tree Mobility Hub	1																	
\$0.63 M	Bustang Fleet Purchases (Region 1)	1																	
\$0.30 M	Idaho Springs Mobility Hub	1																	
\$3.50 M	Colorado Springs Transit Center	2																	
\$1.10 M	North Pueblo Mobility Hub	2																	
\$0.60 M	Outrider Improvements at Lamar, Fort Lyon, Las Animas, La Junta, Swink, Rocky	2																	
\$0.20 M	South Central Storage and Maintenance Facility	2																	
\$0.20 M	Outrider Improvements at Colorado City Corners, Walsenburg and Aguilar	2																	
\$0.16 M	Outrider Improvements at Canon City and Cotopaxi	2																	
\$0.08 M	Outrider Improvements at Pueblo West	2																	
\$0.08 M	Outrider Improvements at Tejon Park-n-Ride	2																	
\$0.80 M	Gunnison Valley RTA Storage Facility	3	IN PROGRESS																
\$0.30 M	Outrider Improvements at Fraser, Granby, Kremmling and Hot Sulphur Springs	3																	
\$0.25 M	Outrider Improvements at Montrose, Delta and Gunnison	3																	
\$0.25 M	Montrose Multimodal Transit Center (All Points Transit)	3									IN PRO	OGRESS							
\$0.08 M	Grand Junction Mobility Hub	3									IN PRO	OGRESS							
\$0.00 M	Western Slope Storage and Maintenance Facility	3									WITH	DRAWN							
\$1.25 M	Bustang Fleet Purchases (Region 4)	4																	
\$1.03 M	Estes Park Transit Improvements	4																	
\$0.24 M	Outrider Improvements at Brush, Fort Morgan and Hudson	4																	
\$0.10 M	Firestone-Longmont - Phase 1	4					F	UNDS TO	BE PUT TO	WARDS VA	LUE ENGIN	NEERED PRO	DJECT AT F	IRESTONE-	-LONGMON	Т			
\$0.08 M	Outrider Improvements at Sterling	4																	
\$0.08 M	Outrider Improvements at Lochbuie	4																	
\$2.00 M	Durango Transit Capital Improvements	5																	
\$1.08 M	Pagosa Springs/Archuleta Multimodal Facility	5																	
\$0.60 M	Buena Vista Park-n-Ride and Intermodal Facility	5																	
\$0.40 M	Outrider Improvements at Durango, Mancos, Cortez, Dolores, and Rico	5																	
\$0.25 M	Outrider Improvements at Placerville, Ridgway and Telluride	5																	
\$0.25 M	Outrider Improvements at 3 locations between Alamosa and Buena Vista	5																	



Strategic Transit Projects (SB 267) - Transit Program Roadmap

Senate Bill 17-267 (SB-267) provided up to \$188 M for transit projects starting in Fiscal Year 2018-19, with an additional \$10M to date from bond sale proceeds. As of this report, the first three fiscal years (\$148 M) have been released.

This program roadmap allows the Division of Transit and Rail to see remaining key dependencies between major milestones, communicate the linkage between the strategy and the planned prioritized work, and provide a high-level view of upcoming milestones and decision points. Project locations are displayed on the Year 1, 2 or 3 map to the right.

